





QUANTUM BCI INCOME FUND (C)

MINIMUM DISCLOSURE DOCUMENT | 30 SEPTEMBER 2024

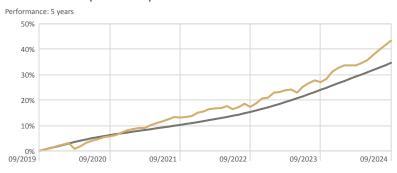
INVESTMENT OBJECTIVE

The Quantum BCI Income Fund has the objective of delivering a high level of sustainable income and stability of capital invested.

INVESTMENT POLICY

Investments to be acquired for the portfolio may include equity securities, property securities, property related securities, interest bearing securities, non-equity securities, money market instruments, preference shares and assets in liquid form. The portfolio may also invest in participatory interests and other forms of participation in portfolios of collective investment schemes. The portfolio may from time to time invest in listed and unlisted financial instruments. The portfolio's equity exposure may be as high as 10% of the portfolio's net asset value, whilst its property exposure may be as high as 25%.

PERFORMANCE (Net of Fees)



Quantum BCI Income Fund (C)

Fund Benchmark					
Cumulative (%)					Since Inception
Fund	12.85	26.69	43.34	-	46.87
Fund Benchmark	8.55	22.07	34.56	-	37.58
Annualised (%)					
Fund	12.85	8.21	7.47	-	7.50
Fund Benchmark	8.55	6.87	6.12	-	6.18

Risk Statistics

Inception date: 07 Jun 2019

Fund / Fund Benchmark

	-				
Standard Deviation	1 Year	3 Years	Maximum Drawdown	1 Year	3 Years
Fund	2.15%	2.71%	Fund	-0.03%	-1.06%
Fund Benchmark	0.05%	0.49%	Fund Benchmark	-	-
Highest and Lowest: Ca	ılendar year	performano	e since inception		
Fund	High	9.64%	Fund Benchmark	High	8.06%
	Low	5.09%		Low	3.81%

MONTHLY RETURNS (%)

										OCT	NOV		
2024	0.8	0.0	0.0	0.7	0.9	1.5	1.5	1.3	1.3	-	-	-	8.14
2023	1.7	0.1	0.6	0.2	-0.9	1.9	1.1	0.8	-0.5	1.0	2.2	1.1	9.64
2022	0.4	0.8	0.3	0.1	0.7	-1.0	0.6	1.2	-1.1	1.2	1.6	0.3	5.09
2021	0.5	0.4	0.0	1.0	0.8	0.6	0.7	0.8	-0.2	0.1	0.4	1.2	6.47
2020	0.6	0.6	-2.2	1.0	1.4	0.7	0.6	0.7	0.3	0.5	1.0	0.8	6.09
2019	-	-	-	-	-	-	0.7	0.7	0.6	0.6	0.5	0.7	3.88

Annualised return is the weighted average compound growth rate over the period measured.

FUND INFORMATION

Portfolio Manager: Quantum Fund Managers Launch date: 07 Jun 2019 R 800 121 374 Portfolio Value: NAV Price (Fund Inception): 100 cents NAV Price as at month end: 107.28 cents JSE Code: QUAFDC ISIN Number: ZAE000272738 ASISA Category: SA Multi Asset Income Fund Benchmark: SteFI Composite Index

Minimum Investment Amount: None

#Monthly Fixed Admin Fee: Refer page 2 notes

Valuation: Daily
Valuation time: 15:00
Transaction time: 14:00
Regulation 28: Yes

FEE STRUCTURE

Annual Service Fee: 0.86% (Incl. VAT)

Performance Fee: None

* Total Expense Ratio (TER): Jun 24 : 1.27% (PY: 1.36%)
Performance fees incl in TER: Jun 24 : 0.00% (PY: 0.00%)
Portfolio Transaction Cost: Jun 24 : 0.02% (PY: 0.01%)
Total Investment Charge: Jun 24 : 1.29% (PY: 1.37%)
All percentages include VAT,

where applicable

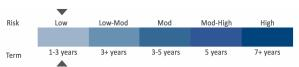
Income Distribution (cpu)

Oct-23	Nov-23	Dec-23	Jan-24	Feb-24	Mar-24
-	-	2.12	-	-	2.10
Apr-24	May-24	Jun-24	Jul-24	Aug-24	Sep-24
-	-	2.06	-	-	2.18

Date of Income Declaration: Date of Income Payment: 31 Mar/30 Jun/30 Sep/31 Dec 2nd working day of

Apr/Jul/Oct/Jan

RISK PROFILE



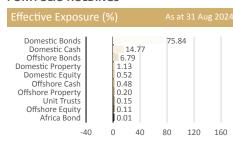
Low Risk

- This portfolio has no equity exposure or in some cases up to 10% equity exposure, resulting in low risk, stable investment returns.
- Where the asset allocation contained in this MDD reflects offshore exposure, the portfolio is exposed to currency risks.
- The portfolio is exposed to default and interest rate risks.
- The portfolio is suitable for shorter term investment horizons.

QUANTUM BCI INCOME FUND (C)

MINIMUM DISCLOSURE DOCUMENT | 30 SEPTEMBER 2024

PORTFOLIO HOLDINGS



Top Holdings (%)	at 31 Aug 2024
Top Holdings (70)	at 31 Aug 2024
Visio BCI Unconstrained Fixed Intst C	17.3
Amplify SCI Strategic Income A1	17.0
Aluwani BCI High Yield D	13.7
BCI Income Plus H	13.3
Corion BCI Income C	12.0
FIRSTRAND BANK LTD 31/03/28 2.6%	1.0
Asn837 10.42000 200626	0.9
MI-PLAN IP Enhanced Income Retentn	SP B1 0.8
Sbs79 9.68300 010628	0.8
Aglg01 10.45000 160927	0.8

Derivative exposure included above (look-through on underlying funds included) 0.00%

INFORMATION AND DISCLOSURES

Risks

Certain investments - including those involving futures, options, equity swaps, and other derivatives may give rise to substantial risk and might not be suitable for all investors. Where foreign securities are included in the portfolio there may be additional risks such as potential constraints on liquidity and repatriation of funds, macroeconomic risk, political risk, foreign exchange risk, tax risk, settlement risk as well as potential limitations on the availability of market information.

* Total Expense Ratio (TER)

Please note: A higher TER ratio does not necessarily imply a poor return, nor does a low TER imply a good return. The current TER cannot be regarded as an indication of future TER's. Transaction Costs are a necessary cost in administering the Fund and impacts Fund returns. It should not be considered in isolation as returns may be impacted by many other factors over time including market returns, the type of Fund, the investment decisions of the investment manager and the TER. The prior year ("PY") TER and Transaction cost calculations are based upon the portfolio's direct costs for the financial year ended 31 December 2023, whilst the underlying portfolios' ratio and cost calculations are based upon their most recent published figures, being 30 June 2024.

Effective Annual Cost:

Boutique Collective Investments adopted the ASISA Standard on Effective Annual Cost ("EAC"). The EAC measure allows you to compare charges on your investments as well as their impact on your investment returns prior to investing. For further information regarding the ASISA Standard on Effective Annual Cost and access to the EAC calculator please visit our website at www.bcis.co.za. BCI calculates the EAC as per the ASISA standard for a period of 3 years up till the most recent TER reporting period.

#Monthly Fixed Admin Fee: R15 excl. VAT which will apply to all direct investor accounts with balances of less than R100 000 at month end, unless an investor transacts online, in which case no such fee will be levied.

Total Investment Charges

* Total Expense Ratio (TER)	Transactional Cost (TC)	Total Investment Charge (TER & TC)
1.27%	0.02%	1.29%
Of the value of the Fund was incurred as expenses relating to the administration of the Fund.	Of the value of the Fund was incurred as costs relating to the buying and selling of the assets underlying the Fund.	Of the value of the Fund was incurred as costs relating to the investment of the Fund.

FAIS Conflict of Interest Disclosure

Please note that your financial advisor may be a related party to the co-naming partner and/or BCI. It is your financial advisor's responsibility to disclose all fees he/she receives from any related party. The portfolio's TER includes all fees paid by portfolio to BCI, the trustees, the auditors, banks, the co-naming partner, underlying portfolios, and any other investment consultants/managers as well as distribution fees and LISP rebates, if applicable. The portfolio's performance numbers are calculated net of the TER expenses. The investment manager earns a portion of the service charge and performance fees where applicable. In some instances portfolios invest in other portfolios which form part of the BCI Scheme. These investments will be detailed in this document, as applicable.

Investment Manager

Quantum Fund Managers (Pty) Ltd is an authorised Financial Service Provider FSP 46340. Appointed sub-investment manager: Anchor Capital (Pty) Ltd (FSP 39834)

- 🕂 Additional information, including application forms, annual or quarterly reports can be obtained from BCI, free of charge or can be accessed on our website www.bcis.co.za.
- + Valuation takes place daily and prices can be viewed on our website (www.bcis.co.za) or in the daily newspaper.
- + Actual annual performance figures are available to existing investors on request.
- 4 Upon request the Manager will provide the investor with portfolio quarterly investment holdings reports.

Management Company Information

Boutique Collective Investments (RF) (Pty) Limited Catnia Building, Bella Rosa Village, Bella Rosa Street, Bellville, 7530

Tel: +27 (0)21 007 1500/1/2

+ Email: clientservices@bcis.co.za + www.bcis.co.za

Custodian / Trustee Information

The Standard Bank of South Africa Limited Tel: 021 441 4100

DISCLAIMER

Boutique Collective Investments (RF) (Pty) ("BCI") Ltd is part of the Apex Group Ltd. BCI is a registered Manager of the Boutique Collective Investments Scheme, approved in terms of the Collective Investments Schemes Control Act, No 45 of 2002 and is a full member of ASISA. Collective Investment Schemes in securities are generally medium to long term investments. The value of participatory interests may go up or down and past performance is not necessarily an indication of future performance. BCI does not guarantee the capital or the return of a portfolio. Collective Investments are traded at ruling prices and can engage in borrowing and scrip lending. A schedule of fees, charges and maximum commissions is available on request. BCI reserves the right to close the portfolio to new investors and reopen certain portfolios from time to time in order to manage them more efficiently. Additional information, including application forms, annual or quarterly reports can be obtained from BCI, free of charge. Performance figures quoted for the portfolio are from Morningstar, as at the date of this minimum disclosure document for a lump sum investment, using NAV-NAV with income reinvested and do not take any upfront manager's charge into account. Income distributions are declared on the ex-dividend date. Actual investment performance will differ based on the initial fees charge applicable, the actual investment date, the date of reinvestment and dividend withholding tax. BCI retains full legal responsibility for the third party named portfolio. Although reasonable steps have been taken to ensure the validity and accuracy of the information in this document, BCI does not accept any responsibility for any claim, damages, loss or expense, however it arises, out of or in connection with the information in this document, whether by a client, investor or intermediary. This document should not be seen as an offer to purchase any specific product and is not to be construed as advice or guidance in any form whatsoever. Investors ar